

Knowledge Base Article

Table of Contents

Overview	3
Navigating to the OAGP Repayment Plan Reports	3
Example 1 – ODJFS Specific Report	5
Example 2 – Person Specific Report	5

Overview

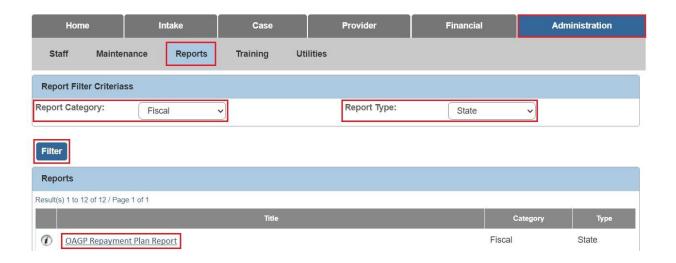
This article describes how to run the **Ohio Adoption Grant Program (OAGP) Repayment Plan** Report within the Ohio SACWIS system.

Two different reports can be run for OAGP. One is a statewide report titled ODJFS Specific and the other report is titled Person Specific. This article will review how to run both reports.

Navigating to the OAGP Repayment Plan Reports

Follow the steps below to run the **OAGP Repayment Plan** reports which displays all of the repayment plans for the Ohio Adoption Grant Program.

- 1. On the Ohio SACWIS **Home** page, click the **Administration** tab.
- 2. Click the **Reports** tab. The **Report Search Criteria** screen appears.
- Select Fiscal from the Report Category dropdown list.
- Select State from the Report Type dropdown list.
- 5. Click the Filter button.
- 6. Click the **OAGP Repayment Plan Report**, link.



The **Report Details** screen appears.

Page 3 of 6

1. Click the **Generate Report** button.

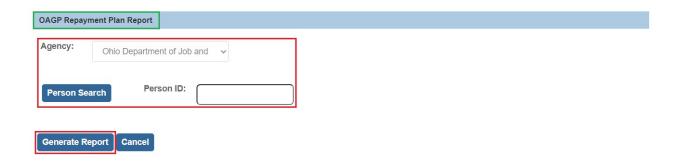


The Agency field pre-populates to Ohio Department of Job and Family Services. This cannot be changed.

Note: If the worker wants to run a report showing all **OAGP Repayment Plans** for all counties, click **Generate Report**. This is titled **ODJFS Specific** on the Excel report.

Alternatively, if the worker wants to generate a person-specific **OAGP Repayment Plan** they may complete a Person Search. This is titled **Person Specific** on the Excel report.

- 3. Click the **Person Search** button to add an individual, OR
- 4. In the **Provider ID** section, enter the appropriate number in the **Provider ID** field.
- 5. Click the **Generate Report** button.



A File Download screen appears asking if you want to open or save the report.

1. Click the **Open** File link.



As shown in these examples, the reports appear displaying all the details for the **OAGP Repayment Plan Reports**.

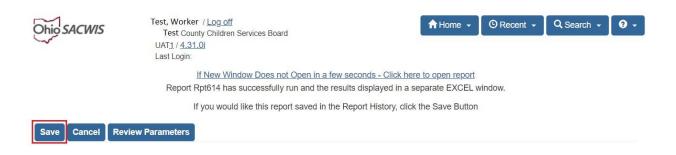
Example 1 – ODJFS Specific Report



Example 2 – Person Specific Report



2. If needed, Save the report.



If you have additional questions pertaining to this Deployment Communication, please contact the **Customer Care Center**.



Page 6 of 6 Last Revised: 12/14/2023